Lecture 12: Version Control & RCS

Kenneth M. Anderson Software Methods and Tools CSCI 3308 - Fall Semester, 2003

Version Control

- Things change...
 - new requirements lead to
 - new or changed designs that lead to
 - new or changed source code, etc.
 - or bugs are discovered and must be fixed
- ...software engineers need to keep track of all these changes

© University of Colorado, 2003

Version Control, continued

- Versioning
 - Keeping track of the changes to a file from one editing session to the next
 - Computer Science has developed algorithms that can automatically detect the changes to a file
 - especially text files
 - One such algorithm is encapsulated in a Unix tool called diff

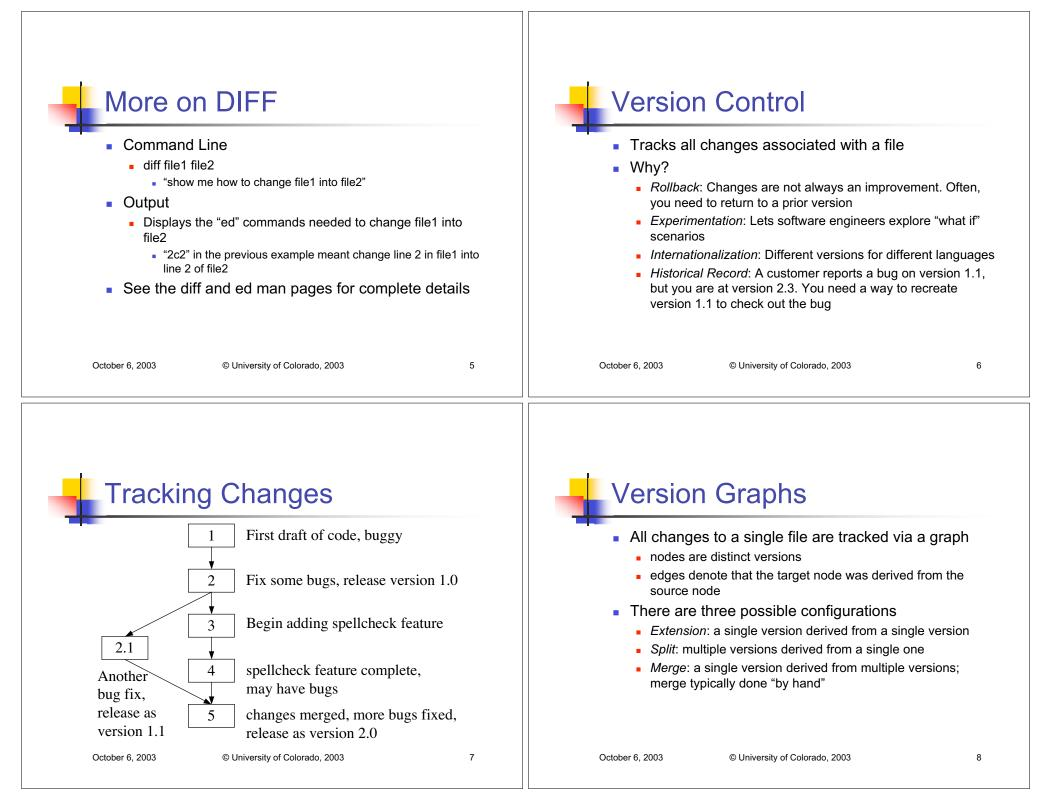
DIFF Example

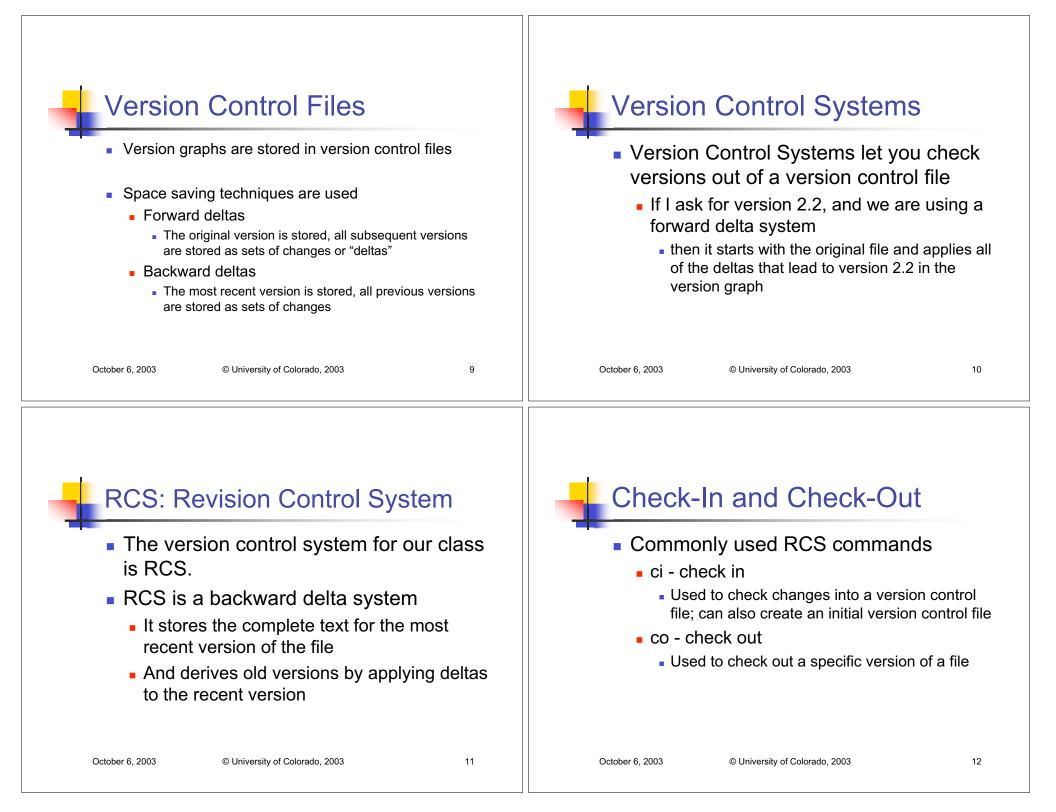
- world1.cc
 int main() {
 printf("hello world");
 }
- world2.cc
 int main() {
 printf("Hello World!");
 }



3

2





RCS Locks

RCS has a notion of locks

- If you check out a file, with a lock, no other person can check out that file for editing (they can still read it, however)
 - This prevents multiple people from changing the same file at once
 - This is a different strategy than one used by another popular version control system, CVS
 - CVS allows a file to be edited by multiple people, but then potentially requires a "merge" step when checking a file into the repository

RCS Version Control File

- The version control file for RCS has a suffix ",v"
- You can think of this file as a tar file
 - A single file with multiple files stored within
 - This time the contained files are just different versions of the same file
 - And all but one are stored as "deltas"

October 6, 2003	© University of Colorado, 2003	13	October 6, 2003	© University of Colorado, 2003	14

RCS Example

Start with a file

rw- CommentBook

%ci CommentBook

- initial revision: 1.1
- r-- CommentBook,v
- To Retrieve original file %co CommentBook
 - r-- CommentBook
 - r-- CommentBook,v

Note: the version control file is created in the same directory as the original file UNLESS there is a directory called RCS

If RCS exists, the version control file is created in the RCS directory

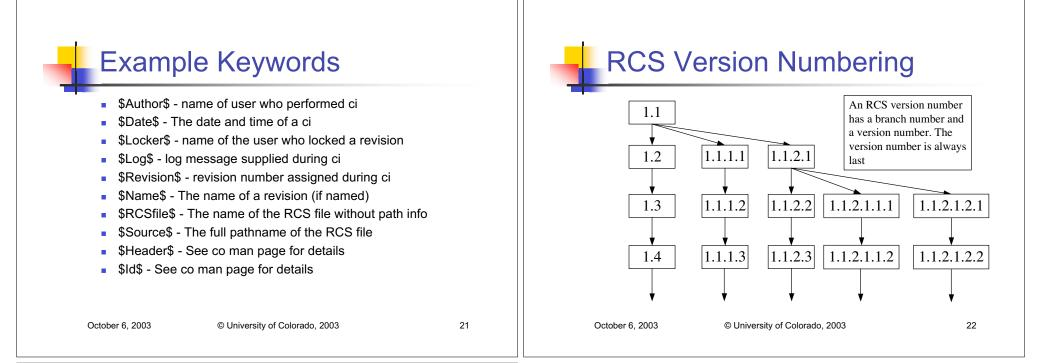
RCS Example, continued

- The checked out file is called "the working file"
 - You can always retrieve a working file from the version control file
 - r-- CommentBook
 - r-- CommentBook,v
 - %rm CommentBook
 - r-- CommentBook,v

%co CommentBook

- r-- CommentBook
- r-- CommentBook,v

RCS Example, continued	Flags for CO		
 A normal co command produces a read-only working file; to get a writeable version, you must lock the working file %co -1 CommentBook rw- CommentBook r CommentBook,v After you have made changes, you can check them in to make a new version %ci CommentBook new revision: 1.2 r CommentBook,v 	 -r# - Retreive revision number # -1 - Retrieve a locked working file -u - Retrieve an unlocked working file -p - Print contents of file to stdout, do not retrieve a working file -f - force overwrite of working file -q - Quite mode; diagnostics not printed -I - Interactive Mode See man page for more info 		
October 6, 2003 © University of Colorado, 2003 17	October 6, 2003 © University of Colorado, 2003 18		
Flags for CI	RCS Keywords		
 Flags for CI -r# - Save as revision number # -1 - Save and retrieve a new locked working file -u - Save and retrieve an unlocked working file -i - Initial check in, report error if a ,v file already exists -f - Force creation of new version -q - Quite mode -I - Interactive Mode See man page for more info 	 RCS Keywords RCS will look for certain keywords in a file and will substitute values for them during check-in and checkout Think of these keywords as Make Macros, where RCS provides the definition for the Macro Keywords are delimited with two dollar signs Example:if \$Author\$ appears in a text file stored in RCS then when checked out, RCS replaces the above string with: \$Author: kena \$ or more generically with \$Author: <username> \$</username> 		



Other RCS Tools

- rcs an admin tool; can perform tasks such as breaking locks, change log messages, erase versions, etc. See man page for details.
- rlog display log messages for a particular file (each time you check in a file, you are asked to enter a log message describing the changes)
- rcsdiff a diff command for rcs versions
 - e.g. rcsdiff -r1.1 -r1.2 CommentBook will show the differences between the specified versions without checking those versions out